1200 Series | Activity Tables

1200 series activity tables are available in a range of shapes and sizes.

1-1/8" Particleboard Core with Flat Banded Edge (F)

TOP is constructed of a 1-1/8" thickness 45# particleboard core with high-pressure laminate (HPL) top surface and phenolic backer sheet for balanced construction. 11/8" flat vinyl edge is secured to the perimeter of the top. All tops have a 2.0" corner radius. Stretcher bars are standard on all tops 60" wide or greater. Stretcher is 1"x1" 16-gauge tube attached to the top with five (5) #12 x 1 $\frac{3}{4}$ " Phillips head wood screws.



Quick-Set Leg Brackets

All tops include 13-gauge triangular steel quick-set brackets that are factory installed to the top with three (3) #10 x 3/4" pan head screws. Quick-set bracket includes a 1/2" flange that provides clearance for the leg base plate to slide underneath. Quick-set bracket permits easy leg attachment with four (4) #12 x 7/8" pan head screws.

Leg Packages

For adjustable leg packages, upper leg is constructed of 1%" 18-gauge tubular steel welded to a 13-gauge 9%"x7" triangular plate. An 8mm wire "V" shaped brace is welded to the leg and receiving plate. Upper leg is available in powder coat finish; completed after welding for improved aesthetics. Lower leg (inserts) is made of 18-gauge tubular steel in nickel chrome and receive Phillips locking adjustment bolts in 1" increments allowing the table height to adjust from 21" - 29". Leveling capability of %" to adjust for uneven floors. Legs are standard with nylon glides.

Compliance

- > Indoor Advantage™ Gold. Indoor air quality certified to SCS-EC10.3-2014
- > Tested to applicable ANSI/BIFMA Furniture Standards





Activity TablesRectangle

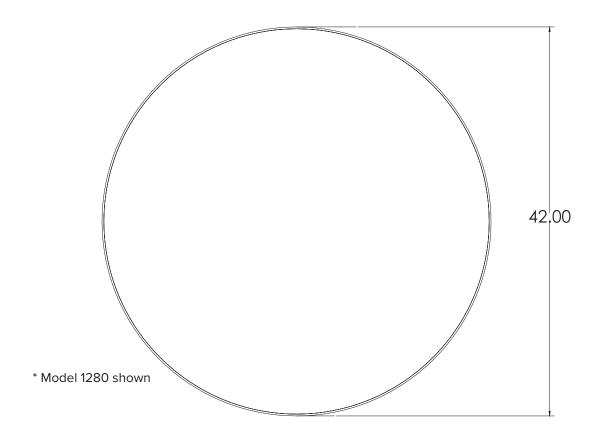


MODEL	TO	OP	LEG HEIGHT	D.E	3.L.	D.B.S.	
	DEPTH"	WIDTH"	ADULT	DEPTH"	WIDTH"	DEPTH"	WIDTH"
1206F	24.0"	36.0"	21" – 29"	15.2"	27.2"	7.68"	19.68"
1210F	24.0"	48.0"	21" – 29"	15.2"	39.2"	7.68"	31.68"
1235F	24.0"	60.0"	21" – 29"	15.2"	51.2"	7.68"	43.68"
1246F	24.0"	72.0"	21" – 29"	15.2"	63.2"	7.68"	55.68"
1220F	30.0"	48.0"	21" – 29"	21.2"	39.2"	13.68"	31.68"
1230F	30.0"	60.0"	21" – 29"	21.2"	51.2"	13.68"	43.68"
1250F	30.0"	72.0"	21" – 29"	21.2"	63.2"	13.68"	55.68"
1240F	36.0"	60.0"	21" – 29"	27.2"	51.2"	19.68"	43.68"
1260F	36.0"	72.0"	21" – 29"	27.2"	63.2"	19.68"	55.68"

Notes

D.B.L. — distance between legs

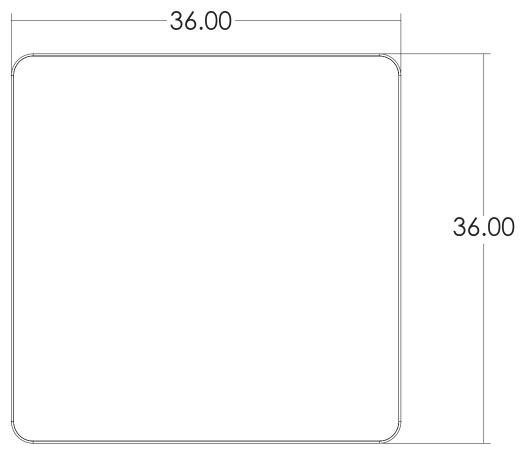




MODEL	ТОР			3.L.	D.B.S.	
	DIAMETER	ADULT	DEPTH"	WIDTH"	DEPTH"	WIDTH"
1281F	42.0"	21" – 29"	19.2"	19.2"	11.69"	11.69"
1280F	48.0"	21" – 29"	23.44"	23.44"	15.93"	15.93"

D.B.L. — distance between legs



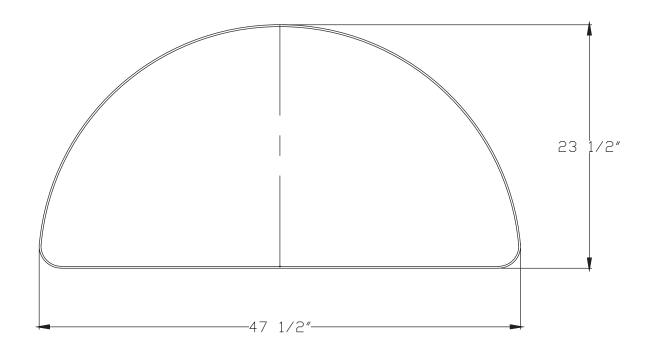


^{*} Model 1205 shown

	ТОР		TOP LEG HEIGH		LEG HEIGHT	D.E	3.L.	D.B.S.	
MODEL	DEPTH"	WIDTH"	ADULT	DEPTH"	WIDTH"	DEPTH"	WIDTH"		
1205F	36.0"	36.0"	21" – 29"	27.2"	27.2"	19.68"	19.68"		
1215F	42.0"	42.0"	21" – 29"	33.2"	33.2"	25.68"	25.68"		
1225F	48.0"	48.0"	21" – 29"	39.2"	39.2"	31.68"	31.68"		

D.B.L. — distance between legs



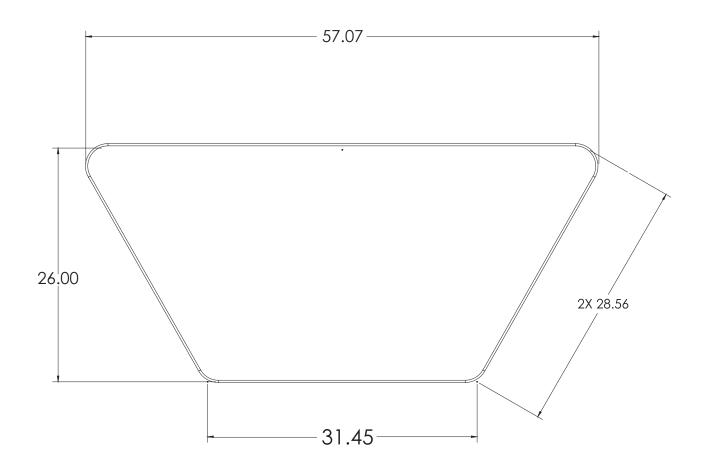


	ТОР		LEG HEIGHT		D.B.L.			D.B.S.	
MODEL	DEPTH"	WIDTH"	ADULT	DEPTH"	FRONT WIDTH"	REAR WIDTH"	DEPTH"	FRONT WIDTH"	REAR WIDTH"
1285F	24.0"	48.0"	21"-29"	15.67"	38.47"	18.43"	9.97"	31.08"	11.08"

D.B.L. — distance between legs



Activity TablesTrapezoid



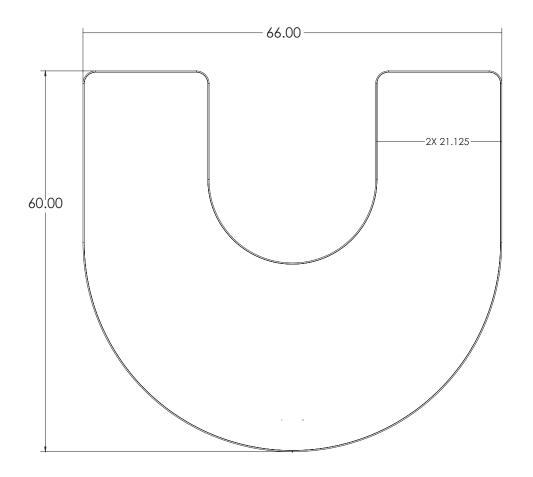
	TC	OP	LEG HEIGHT	D.B.L.			D.B.S.		
MODEL	DEPTH"	WIDTH"	ADULT	DEPTH"	FRONT WIDTH"	REAR WIDTH"	DEPTH"	FRONT WIDTH"	REAR WIDTH"
1290F	30.0"	60.0"	21"-29"	19.14"	24.13"	44.09"	12.07"	16.78"	37.0"

Notes

D.B.L. — distance between legs



Activity Tables Horseshoe



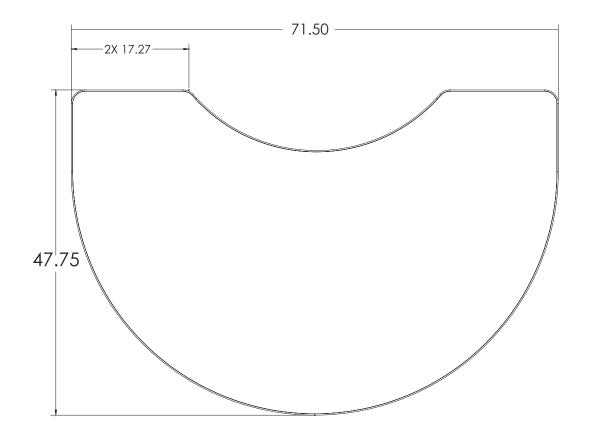
	TC	OP	LEG HEIGHT		D.B.L.			D.B.S.	
MODEL	DEPTH"	WIDTH"	ADULT	DEPTH"	FRONT WIDTH"	REAR WIDTH"	DEPTH"	FRONT WIDTH"	REAR WIDTH"
1277F	60.0"	66.0"	21"-29"	36.36"	46.55"	56.38"	28.84"	39.04"	48.86"

Notes

D.B.L. — distance between legs



Activity TablesKidney

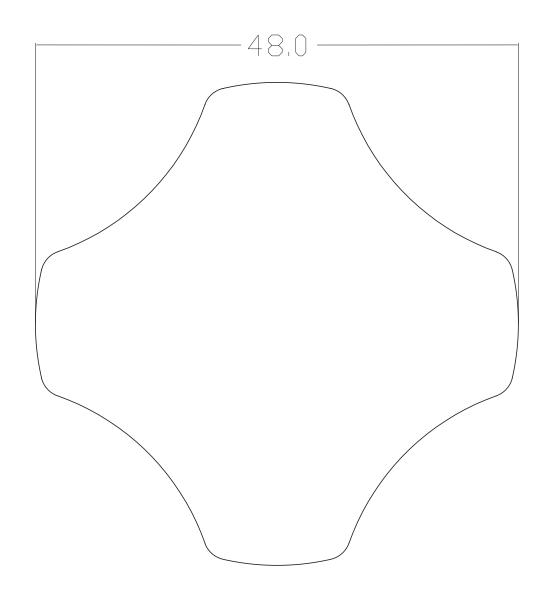


	ТОР		LEG HEIGHT	D.B.L.			D.B.S.		
MODEL	DEPTH"	WIDTH"	ADULT	DEPTH"	FRONT WIDTH"	REAR WIDTH"	DEPTH"	FRONT WIDTH"	REAR WIDTH"
1275F	48.0"	72.0"	21"-29"	30.56"	42.13"	61.88"	23.62"	34.61"	54.36"

Notes

D.B.L. — distance between legs

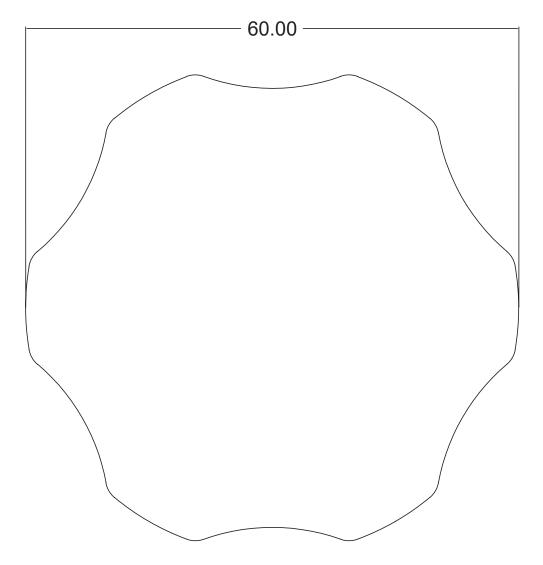




	TOP DI-	LEG HEIGHT	D.E	B.L.	D.E	3.S.
MODEL	AMETER			WIDTH"	DEPTH"	WIDTH"
128CF	48.0"	21" – 29"	26.75"	26.75"	16.5"	16.5"

D.B.L. — distance between legs





	ТОР	LEG HEIGHT	D.E	3.L.	D.B.S.		
MODEL	DIAMETER	ADULT	DEPTH"	WIDTH"	DEPTH"	WIDTH"	
128FF	60.0"	21" – 29"	40.0"	26.25"	29.75"	16.0"	

D.B.L. — distance between legs